The 10 antipodal pairings of strongly involutive polyhedra on the sphere

by
Javier Bracho⁽¹⁾, Luis Montejano⁽²⁾, Eric Pauli⁽³⁾,
Jorge L. Ramírez Alfonsín⁽⁴⁾

To Tudor on his 80th birthday

Abstract

It is known that $strongly\ involutive\ polyhedra$ are closely related to self-dual maps where the antipodal function acts as duality isomorphism. Such a family of polyhedra appears in different combinatorial, topological and geometric contexts, and is thus attractive to be studied. In this note, we determine the 10 $antipodal\ pairings$ among the classification of the 24 self-dual pairings $Dual(G) \triangleright Aut(G)$ of self-dual maps G. We also present the orbifold associated to each antipodal pairing and describe explicitly the corresponding $fundamental\ regions$. We finally explain how to construct two infinite families of strongly involutive polyhedra (one of them new) by using their doodles and the action of the corresponding orbifolds.

Key Words: Group, graph, polyhedra, embedding, sphere. **2020 Mathematics Subject Classification**: Primary 05C10; Secondary 51F15, 57M15.

1 Introduction

A polyhedron is a planar graph G that is simple (without loops and multiple edges) and 3-connected. A face F of an embedding of a planar graph is a region bounded by a cycle G. We say that a vertex v belongs to a face F, denoted by $v \in F$, if v is in the cycle G. Note that every edge borders exactly two faces. The dual of G, denoted by G^* , is defined as follows: Each face in G is a vertex in G^* and two vertices in G^* are adjacent if and only if the faces share an edge in G. A polyhedron G is said to be self-dual if there is an isomorphism of graphs $\tau: G \to G^*$. This isomorphism is called a duality isomorphism, and it will be called a strong involution if it satisfies the following conditions:

- (i) For each pair u, v of vertices, $u \in \tau(v)$ if and only if $v \in \tau(u)$ and
- (ii) For every vertex v, we have that $v \notin \tau(v)$.

We say that a self-dual polyhedron is *strongly involutive* if it admits a strong involution. The above conditions are the combinatorial counterpart (in the 3-dimensional case) of a more general geometric object called *strongly self-dual polytopes*, introduced by Lovász [9], see also [5]. Strongly involutive polyhedra are relevant in different contexts: they are related to convex geometric problems such as the well-known Vázsonyi's problem [4, 6], with ball polyhedra [1, 7, 16], the chromatic number of distance graphs on the sphere [9], the Reuleaux polyhedra [8, 11], constant width bodies [10] and more recently in relation with questions

concerning the symmetry as well as the amphicheirality of knots [13] and projective links [14].

There are known infinite families of strongly involutive polyhedra [12, Propositions 1, 2 and 3 and Theorem 3]. Figure 1 illustrates two simple examples. Strongly involutive isomorphisms are closely related to the notion of *antipodal isometries* in the 2-sphere.





Figure 1: (Left) 5-wheel. (Right) 4-hyperwheel.

A map G = (V, E, F) is the image of an embedding of G into \mathbb{S}^2 where the set of vertices is a collection of distinct points in \mathbb{S}^2 and the set of edges is a collection of arcs joining pairs of points in V satisfying that for any pair of arcs, say a and a', we have that $a \cap a'$ is either empty or an endpoint of one of the arcs. Any embedding of the topological realization of G into \mathbb{S}^2 partitions the 2-sphere into simply connected regions of $\mathbb{S}^2 \setminus G$ called the faces F of the embedding.

Recall that $\operatorname{Aut}(G)$ is the group formed by the set of all $\operatorname{automorphisms}$ of G (i.e., the set of isomorphisms of G into itself) and let $\operatorname{Iso}(G)$ be the set of all duality isomorphisms of G into G^* . We notice that $\operatorname{Iso}(G)$ is not a group since the composition of any two of them is an automorphism. Let us suppose that G = (V, E, F) is a self-dual map so that there is an isomorphism $\phi: (V, E, F) \to (F^*, E^*, V^*)$. Following ϕ with the correspondence * gives a permutation on $V \cup E \cup F$ which preserve incidences but reverses dimension of the elements. The collection of all such permutations generates a group $\operatorname{Dual}(G) = \operatorname{Aut}(G) \cup \operatorname{Iso}(G)$ in which the automorphism group $\operatorname{Aut}(G)$ is contained as a subgroup of index 2.

It is known [15, Lemma 1] that for a given map G there is a homeomorphism ρ of \mathbb{S}^2 to itself such that for every $\sigma \in \operatorname{Aut}(G)$ we have that $\rho \sigma \in \operatorname{Isom}(\mathbb{S}^2)$ where $\operatorname{Isom}(\mathbb{S}^2)$ is the group of isometries of the 2-sphere. In other words, any planar graph G can be drawn on the 2-sphere such that any automorphism of the resulting map acts as an isometry of the sphere. This was extended in [15] by showing that given any self-dual planar graph G and its dual G^* can be drawn on the 2-sphere so that $\operatorname{Dual}(G)$ is realized as a group of spherical isometries.

In [2, Theorem 9] (see also [12, Corollary 2]), it was proven that if G is strongly involutive then the corresponding isometry is the antipodal function $\alpha: \mathbb{S}^2 \to \mathbb{S}^2$, $\alpha(x) = -x$.

The couple $\mathrm{Dual}(G) \rhd \mathrm{Aut}(G)$ is called the *self-dual pairing* of the map G. In [15], all self-dual maps were enumerated and classified. In the notation of [3, page 36-38] the 24 possible pairings are:

- among the infinite classes $[2,q] \triangleright [q], [2,q]^+ \triangleright [q]^+, [2^+,2q] \triangleright [2q], [2,q^+] \triangleright [q]^+$ and $[2^+,2q^+] \triangleright [2q]^+$ with q positive integer, or

- among the special pairings $[2] \triangleright [1], [2] \triangleright [2]^+, [4] \triangleright [2], [2]^+ \triangleright [1]^+, [4]^+ \triangleright [2]^+, [2, 2] \triangleright [2, 2]^+, [2, 4] \triangleright [2^+, 4], [2, 2] \triangleright [2, 2^+], [2, 4] \triangleright [2, 2], [2, 4]^+ \triangleright [2, 2]^+, [2^+, 4] \triangleright [2, 2]^+, [2^+, 4] \triangleright [2^+, 4^+], [2, 4^+] \triangleright [2^+, 4^+], [2, 2^+] \triangleright [2^+, 2^+], [2, 4^+] \triangleright [2, 2^+], [2, 2^+] \triangleright [1], [3, 4] \triangleright [3, 3]^+$ and $[3^+, 4] \triangleright [3, 3]^+$.

In Section 2, we classify the self-dual pairings $Dual(G) \triangleright Aut(G)$ that correspond to antipodal isometries, that is, self-dual pairings that give rise to strongly involutive polyhedra.

Theorem 1.1. Every strongly involutive map corresponds to one of the following self-dual pairings: $[q] \triangleleft [2, q], [q]^+ \triangleleft [2, q^+]$ for q even; $[q] \triangleleft [2^+, 2q], [q]^+ \triangleleft [2^+, 2q^+]$ for q odd, $[2, 2]^+ \triangleleft [2, 2], [2^+, 4] \triangleleft [2, 4], [2^+, 4^+] \triangleleft [2, 4^+], [1] \triangleleft [2, 2^+], [3, 3] \triangleleft [3, 4]$ or $[3, 3]^+ \triangleleft [3^+, 4]$.

The self-dual pairings given in Theorem 1.1 will be called *antipodal pairings*. We shall also present a short description of the *orbifold* associated to each antipodal pairing. We do so by explicitly giving the *fundamental region* for each group and its generators.

In Section 3, we study the *doodle* (the map restricted to its fundamental region) of two special families of strongly involutive polyhedra: the q-multi hyperwheels (a new family of strongly involutive polyhedra) and the q-multi wheels. We explain how these families can be constructed from their doodle via the action of the corresponding orbifold. We finally end with some concluding remarks.

2 Antipodal pairings

2.1 Spherical isometries

We quickly recall some notions on the group of spherical isometries (we refer the reader to [3] for further details and where our notation is taken from). An *isometry* of \mathbb{S}^2 is either a rotation or a reflection or a composition of these two. Let $\mathrm{Isom}(\mathbb{S}^2)$ be the group of isometries of the 2-sphere. We remark that any orientation reversing isometry is either a reflection or a product of three reflections. Also, it can be checked that $\mathrm{Isom}(\mathbb{S}^2)$ is generated by only reflections. Moreover, any isometry is a product of at most three reflections:

- [one reflection] Let H be a plane passing through the center of \mathbb{S}^2 . The reflection γ w.r.t. H is an involutive isometry and therefore of order 2. This group is denoted by [1].
- [two reflections] Let H_1 and H_2 be two planes with angle $\angle(H_1, H_2) = \frac{\pi}{q}$. The reflection γ_1 and γ_2 w.r.t. these planes generate the group [q] (isomorphic to the dihedral group D_q) having presentation $\gamma_1^2 = \gamma_2^2 = (\gamma_1 \gamma_2)^q = id$.
- [three reflections] Let H_1, H_2 and H_3 be three planes inducing a spheric triangle with angles $\frac{\pi}{p}, \frac{\pi}{q}$ and $\frac{\pi}{r}$, denoted by [p, q].

It is known that the sum of the angles of a spheric triangle is strictly larger that π , therefore $\frac{1}{p} + \frac{1}{q} + \frac{1}{r} > 1$ implying that $\min\{p,q,r\} = 2$. We take r = 2, obtaining that $\frac{1}{p} + \frac{1}{q} > \frac{1}{2}$ yielding to (p-2)(q-2) < 4. By analyzing the latter, it can be found that the possible cases are:

- [3, 3] (corresponding to the tetrahedron),
- [3, 4] (corresponding to the cube and octahedron),
- [3, 5] (corresponding to the dodecahedron and icosahedron),
- [2, q] (corresponding to a diamond polyhedron which dual is a prism with a q-polygon as a base).

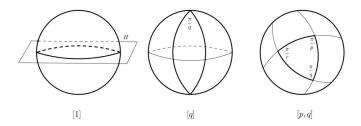


Figure 2: Reflection groups.

The group [p,q] or [q,p] is defined by $\gamma_1^2 = \gamma_2^2 = \gamma_3^2 = (\gamma_1 \gamma_2)^p = (\gamma_2 \gamma_3)^q = (\gamma_1 \gamma_3)^2 = id$ having as a fundamental region the spherical triangle with angles $\frac{\pi}{p}$, $\frac{\pi}{q}$ and $\frac{\pi}{2}$. Each of these groups has a rotational group consisting only of the possible rotations generated by pairs of reflections:

- The rotational subgroup of [q], consisting of the powers of $\gamma_1 \gamma_2$, is denoted by $[q]^+$ (clearly $[1]^+$ is the trivial group),
- the rotational subgroup of [p,q], generated by the rotations $\gamma_1\gamma_2, \gamma_2\gamma_3$ and $\gamma_3\gamma_1$, is denoted by $[p,q]^+$ (these subgroups are of order 2),
- the rotational subgroup of [p,q] when q is even, generated by $\gamma_1\gamma_2$ which is a rotation of order p followed by the reflection γ_3 , is denoted by $[p^+,q]$ or $[q,p^+]$ (these subgroups are of order 2),
- the rotational subgroup of $[2^+, q]$, generated by $\gamma_1 \gamma_2 \gamma_3$, is denoted by $[2^+, q^+]$ (which turns out to be a cyclic group of index 2) generated by the rotatory reflection $\rho \gamma_3$.

2.2 Detecting antipodal pairings

We first present the following lemma that identifies which groups contain the antipodal function.

Lemma 2.1. Let $\alpha: \mathbb{S}^2 \to \mathbb{S}^2$ be the antipodal function. Then,

- 1. $\alpha \notin [q]$ for any positive integer q.
- 2. $\alpha \notin [q]^+$ for any positive integer q.
- 3. $\alpha \in [p,q]$ if and only if p=3, q=4 or p=2 and q is even.
- 4. $\alpha \notin [p,q]^+$ for any positive integers p and q.
- 5. $\alpha \in [p^+, q]$ or $[q, p^+]$ if and only if p = 3, q = 4 or p = 2, q is even and $\frac{q}{2}$ is odd.
- 6. $\alpha \in [p^+, q^+]$ if and only if p = 2, q is even and $\frac{q}{2}$ is odd.

Proof. Since α is an isometry without fixed points then (1) is verified. Moreover, since α inverts orientation then (2) and (4) hold. Notice that (2) also follows since $[q]^+$ is a subgroup of [q]. We can establish (3) by observing that any prism has central symmetry if and only if it has a polygon with an even number of sides as a base and similarly we

see that the cube and the octahedron are the only platonic solids on the list with central symmetry.

In order to illustrate the proof of (5) and (6), let us see that $\alpha \in [2^+, 6]$. The group [2, 6] is generated by the reflections γ_1, γ_2 and γ_3 such that $\gamma_1^2 = \gamma_2^2 = \gamma_3^2 = (\gamma_1 \gamma_2)^2 = (\gamma_3 \gamma_1)^2 = (\gamma_2 \gamma_3)^2 = id$. The subgroup $[2^+, 6]$ is generated by the reflection $\gamma = \gamma_1$ and the rotation $\rho = \gamma_2 \gamma_3$. The element $\rho \gamma$ is a rotatory reflection or a step, satisfying $(\rho \gamma)^6 = id$ and $(\rho \gamma)^3 = \alpha$ (See Figure 3).

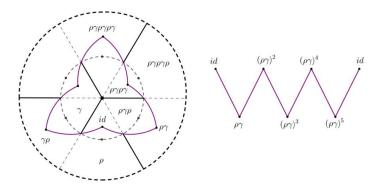


Figure 3: Zig-zag described by $(\rho \gamma)^i$ in $[2^+, 6]$. The exterior dotted circle represents one of the poles, the central black circle the other pole and the middle dotted circle the equator.

In the general case $[2^+, q]$, if q is even and $\frac{q}{2}$ is odd, then we have that $(\rho\gamma)^q = id$ and $(\rho\gamma)^{\frac{q}{2}} = \alpha$. Conversely, if $(\rho\gamma)^{\frac{q}{2}} = \alpha$, then q is even and $\frac{q}{2}$ must be odd in order to express α as a product of generators with an odd number of reflections, otherwise α would preserve orientation, which is not the case. From this fact we can conclude also 6 since $[2^+, q^+]$ is precisely the cyclic group generated by the step $\rho\gamma$. Finally, by considering (3), we just need to check the subgroup $[3^+, 4]$, which is generated by a reflection γ and a rotation ρ . In this case, it can be verified that $\alpha = (\rho\gamma)^3$.

We may now prove Theorem 1.1.

Proof of Theorem 1.1. We may use Lemma 2.1 to identify those self-dual pairings $\mathrm{Dual}(G) \rhd \mathrm{Aut}(G)$ such that $\alpha \in \mathrm{Dual}(G)$ and $\alpha \notin \mathrm{Aut}(G)$. In Table 1 we examine each case.

2.3 Orbifolds

Given $\sigma \in \text{Dual}(G)$ and a point $p \in \mathbb{S}^2$ we have that $\sigma \cdot p = \sigma(p)$, that is, Dual(G) acts as an evaluation function in \mathbb{S}^2 . The orbit of R is the set of regions congruent to R covering the sphere (the number of such regions is as many as the elements in Dual(G). The stabilizer of p consist of all the elements in Dual(G) fixing p. An orbifold is defined as the fundamental region R together with the points with nontrivial stabilizer.

Let $\Gamma \triangleleft \Delta$ be a self-duality pairing where Γ and Δ are finite groups of isometries of the sphere, such that Γ is an index 2 subgroup of Δ . In order to describe each orbifold we

$\square \mathrm{ual}(G) \rhd \mathrm{Aut}(G)$	$\alpha \in \mathrm{Dual}(G)$?	$\alpha \in \operatorname{Aut}(G)$?
$[2, \mathbf{q}] \triangleright [\mathbf{q}], q$ -even	$\alpha \in [2, q] \ (3)$	$\alpha \notin [q] (1)$
$[2,q]^+ \rhd [q]^+$	$\alpha \notin [2,q]^+$ (4)	$\alpha \not\in [q]^+$ (2)
$[2^+, \mathbf{2q}] \rhd [\mathbf{2q}], q\text{-odd}$	$\alpha \in [2^+, 2q] \ (5)$	$\alpha \notin [2q] (1)$
$[2, \mathbf{q}^+] \rhd [\mathbf{q}]^+, q$ -even	$\alpha \in [2, q^+] (5)$	$\alpha \notin [q]^+ (2)$
$[2^+, 2q^+] \rhd [2q]^+, q\text{-odd}$	$\alpha \in [2^+, 2q^+] $ (6)	$\alpha \notin [2q]^+ (2)$
$[2] \rhd [1]$	$\alpha \notin [2] (1)$	$\alpha \notin [1] (1)$
$[2] \rhd [2]^+$	$\alpha \notin [2] (1)$	$\alpha \notin [2]^+ (2)$
$[4] \rhd [2]$	$\alpha \notin [4] (1)$	$\alpha \notin [2] (1)$
$[2]^+ \rhd [1]^+$	$\alpha \notin [2]^+$ (2)	$\alpha \notin [1]^+ (1)$
$[4]^+ \rhd [2]^+$	$\alpha \notin [4]^+$ (2)	$\alpha \notin [2]^+$ (2)
$[2,2]\rhd [2,2]^+$	$\alpha \in [2, 2] \ (3)$	$\alpha \not\in [2,2]^+ \ (4)$
$[2,4]\rhd[2^+,4]$	$\alpha \in [2,4] (3)$	$\alpha \not\in [2^+, 4] \ (5)$
$[2,2] \rhd [2,2^+]$	$\alpha \in [2,2] \ (3)$	$\alpha \in [2, 2^+] (5)$
$[2,4] \rhd [2,2]$	$\alpha \in [2,4] \ (3)$	$\alpha \in [2,2] \ (3)$
$[2,4]^+ \rhd [2,2]^+$	$\alpha \notin [2,4]^+ (4)$	$\alpha \not\in [2,2]^+ \ (4)$
$[2^+, 4] \rhd [2, 2]^+$	$\alpha \notin [2^+, 4] (5)$	$\alpha \not\in [2,2]^+ (4)$
$[2^+, 4] \rhd [2^+, 4^+]$	$\alpha \not\in [2^+, 4] (5)$	$\alpha \not\in [2^+, 4^+] (6)$
$[2,4^+] hd [2^+,4^+]$	$\alpha \in [2, 4^+] (5)$	$\alpha \notin [2^+, 4^+] (6)$
$[2,2^+] \rhd [2^+,2^+]$	$\alpha \in [2, 2^+] $ (5)	$\alpha \in [2^+, 2^+] $ (6)
$[2,4^+] \rhd [2,2^+]$	$\alpha \in [2, 4^+] (5)$	$\alpha \in [2, 2^+] (5)$
$[2,2^+] hd [1]$	$\alpha \in [2, 2^+] (5)$	$\alpha \notin [1] (1)$
[3 , 4] hd [3 , 3]	$\alpha \in [3,4] \ (3)$	$\alpha \notin [3,3]$ (3)
$[3,4]^+ \rhd [3,3]^+$	$\alpha \not\in [3,4]^+ \ (4)$	$\alpha \not\in [3,3]^+ (4)$
$[{f 3}^+,{f 4}] hidarrow [{f 3},{f 3}]^+$	$\alpha \in [3^+, 4] \ (5)$	$\alpha \notin [3,3]^+ (4)$

Table 1: Detecting if the antipodal map α belongs to $\operatorname{Aut}(G)$ and/or $\operatorname{Dual}(G)$. In parenthesis the condition of Lemma 2.1 that is applied. In bold the self-dual pairings with $\alpha \in \operatorname{Dual}(G)$ and $\alpha \notin \operatorname{Aut}(G)$.

need fundamental regions R_1 and R_2 corresponding to the groups Γ and Δ , respectively as well as their corresponding generators. We observe that since Δ is an extension of index 2, region R_2 is contained in R_1 and it will have half of its area.

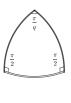
In what follows we describe the fundamental regions for each antipodal self-dual pairing. We have drawn with:

- a thick line the singular elements of Γ , i.e., sets of fixed points under the action of Γ
- a double line the singular elements of Δ
- continuous lines denote reflection lines
- dotted lines delimit the regions without considering a reflection and
- points marked with a circle denote a center of rotation by the marked angle.

$[\mathbf{q}] \triangleleft [\mathbf{2},\mathbf{q}]$

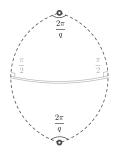
 $[q] = \langle \gamma_1, \gamma_2 \rangle$ is a group generated by reflections γ_1 and γ_2 through the thick lines. The fundamental region R_1 is a bigon formed by these lines. $[2, q] = \langle \gamma_1, \gamma_2, \gamma_3 \rangle$ is generated by reflections γ_1, γ_2 and γ_3 and its fundamental region R_2 is a triangle with angles $\frac{\pi}{q}, \frac{\pi}{2}, \frac{\pi}{2}$.

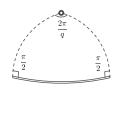




$[\mathbf{q}]^+ \triangleleft [\mathbf{2}, \mathbf{q}^+]$

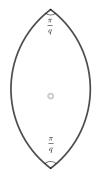
The fundamental region R_1 is a bigon formed by lines with an angle $\frac{2\pi}{q}$ and $[q]^+ = \langle \rho \rangle$, where ρ is a rotation for $\frac{2\pi}{q}$. The extension $[2,q^+] = \langle \rho, \gamma \rangle$, being γ the reflection through the equator.

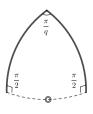




$[\mathbf{q}] \triangleleft [\mathbf{2}^+, \mathbf{2q}]$

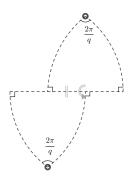
The fundamental region R_1 is a bigon with angle $\frac{\pi}{q}$ and $[q] = \langle \gamma_1, \gamma_2 \rangle$. The region R_2 is a triangle with angles $\frac{\pi}{q}, \frac{\pi}{2}, \frac{\pi}{2}$ and $[2^+, 2q] = \langle \rho, \gamma_1 \rangle = \langle \rho, \gamma_2 \rangle$, where ρ is a rotation by π .

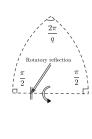




$[\mathbf{q}]^+ \triangleleft [\mathbf{2}^+, \mathbf{2}\mathbf{q}^+]$

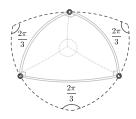
The fundamental region R_1 consists of two triangles disposed in a way one can be obtained from the other by a rotatory reflection. This rotatory reflection is the composition of the reflection through the "I" mark and the rotation around the "C". Then $[q]^+ = \langle \tau^2 \rangle$ where τ is the rotatory reflection with order 2q, and $[2^+, 2q^+] = \langle \tau \rangle$.

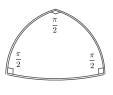




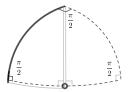
$[{\bf 2},{\bf 2}]^+ \triangleleft [{\bf 2},{\bf 2}]$

In this case R_1 is an equilateral triangle with internal angles of $\frac{2\pi}{3}$; $[2,2]^+ = \langle \rho_{12}, \rho_{23}, \rho_{31} \rangle$, ρ_{ij} is a rotation by π in the midpoint of each of the sides and $[2,2] = \langle \gamma_1, \gamma_2, \gamma_3 \rangle$ where γ_i is the reflection through a line l_i and $\rho_{ij} = \gamma_j \gamma_i$.





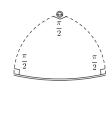
 $[2^+,4] \triangleleft [2,4]$ $[2^+,4] = \langle \rho, \gamma_1 \rangle$ and $[2,4] = \langle \gamma_1, \gamma_2, \gamma_3 \rangle$. Here γ_i is a reflection through a line l_i and $\rho = \gamma_3 \gamma_2$.





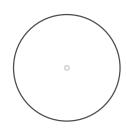
 $\begin{aligned} & [\mathbf{2}^+,\mathbf{4}^+] \lhd [\mathbf{2},\mathbf{4}^+] \\ & [2^+,4^+] = \langle \sigma \rangle, \text{ where } \sigma \text{ is a} \\ & \text{rotatory reflection of order } 4. \\ & [2,4^+] = \langle \gamma,\rho \rangle, \text{ with } \gamma \text{ a reflection through the equator and } \\ & \rho \text{ a rotation by } \frac{\pi}{2} \text{ in the north} \\ & \text{pole. Note that } \sigma = \rho \gamma. \end{aligned}$





 $[1] \triangleleft [2, 2^+]$

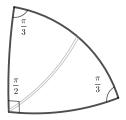
In this case R_1 is one hemisphere and $[1] = \langle \gamma \rangle$, where γ is the reflection through the equator, and $[2,2^+] = \langle \gamma, \rho \rangle$, where ρ is the rotation by π through the marked point (north or south pole).

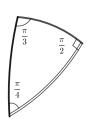




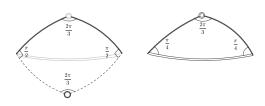
 $[3, 3] \triangleleft [3, 4]$

 $[3,3] = \langle \gamma_1, \gamma_2, \gamma_3 \rangle$ and $[3,4] = \langle \gamma_1, \gamma_2, \gamma_4 \rangle$. Here γ_4 is the reflection through the bisector or the right angle in the first triangle.





 $[\mathbf{3}, \mathbf{3}^+] \triangleleft [\mathbf{3}^+, \mathbf{4}]$ $[\mathbf{3}, \mathbf{3}^+] = \langle \gamma_1, \rho_1 \rangle$ and $[\mathbf{3}^+, \mathbf{4}] = \langle \gamma_2, \rho_2 \rangle$. In this case, R_1 is a quadrilateral. γ_1 is a reflection through one of the thick lines (the other one can be obtained by rotation), and ρ_1 is the rotation around the thick circle. R_2 is a triangle and γ_2 is the reflection in the "horizontal" line and ρ_2 is the rotation around the circle with double line.



3 Constructing strongly involutive maps

Let us consider the orbifold of a map G consisting of a fundamental region R with the singular points. By construction, we have that the orbit of R is a set of congruent regions covering the 2-sphere. Given a map G, we may consider the part of the map G which is drawn in the fundamental region and does not have any other symmetry. We call this restriction the doodle of G.

Next we describe how two involutive polyhedra are constructed from their doodle by means of the action of the duality group $\operatorname{Dual}(G) \rhd \operatorname{Aut}(G)$.

3.1 The q-multi hyperwheel

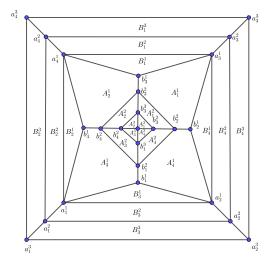


Figure 4: The 4-multi hyperwheel with 3 levels \mathcal{O}_4^3 .

Let q and l be natural numbers. The q-multi hyperwheel with l levels is the graph \mathcal{O}_q^l consisting of the cycles:

$$(a_1^1,\ldots,a_q^1),\cdots,(a_1^l,\ldots,a_q^l),(b_1^2,\ldots,b_q^2),\cdots,(b_1^l,\ldots,b_q^l)$$
 and $(a_1^1,b_1^1,a_2^1,b_2^1,\ldots,a_q^1,b_n^1)$

as well as a vertex $c=b_i^{l+1}$ called the cusp and the edges $a_i^j a_i^{j+1}$ and $b_i^j b_i^{j+1}$ for $j=1,\ldots,l$; see Figure 4.

If $q = 2k \ge 4$ then \mathcal{O}_q^l is a strongly involutive self-dual polyhedron. Indeed, let us check this for \mathcal{O}_q^l where the strong involution α is given as follows:

$$\begin{array}{lll} \alpha(a_i^l) &= A_i^l &= (b_{i+k}^1 b_{i+k-1}^1 c), \\ \alpha(a_i^j) &= A_i^j &= (b_{i+k}^j b_{i+k-1}^j b_{i+k-1}^{j+1} b_{i+k}^{j+1}), \text{ for each } j=2,\ldots,l-1, \\ \alpha(a_i^1) &= A_i^1 &= (b_{i+k}^2 b_{i+k-1}^2 b_{i+k-1}^1 a_{i+k}^1 b_{i+k}^1), \\ \alpha(b_i^1) &= B_i^1 &= (a_{i+k}^1 b_{i+k}^1 b_{i+k-1}^1), \\ \alpha(b_i^j) &= B_i^j &= (a_{i+k}^j a_{i+k-1}^j a_{i+k-1}^j a_{i+k-1}^j), \text{ for each } j=2,\ldots,l, \\ \alpha(c) &= C &= (a_1^l \cdots a_q^l). \end{array}$$

Note that α , as duality isomorphism, associates the vertex set of the dual face to each point p, while, as an isometry of the sphere, it associates the antipodal point -p to each point p.

We may now construct the 4-multi hyperwheel $G = \mathcal{O}_4^1$ which is just the 4-hyperwheel as illustrated in Figure 1 (right) by means of the action of its antipodal pairing. Figure 5 gives the fundamental region R and its doodle. This doodle can generate a family of self-dual polyhedra whose pairing is $[q] \triangleleft [2, q]$.

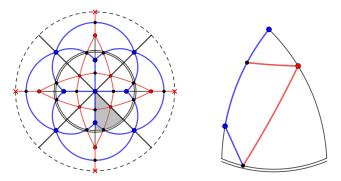


Figure 5: (Left) A fundamental region (shaded) of $[4] \triangleleft [2,4]$. (Right) The doodle of the 4-hyperwheel.

The external circle with dotted line represents the north pole, the circle with double line represents the equator and the central point is the south pole. The graphs G and G^* appear in blue and red, respectively and there is a black vertex in each intersection of an edge in G with an edge in G^* . The join of these graphs (including the black vertices) is

the graph of squares G_{\square} whose all faces are quadrilaterals of the form (vafb) for some $v \in V(G), f \in V(G^*)$ and $a, b \in E(G) = E(G^*)$.

Remark 1. Let ϕ be any element in Dual(G). We have that ϕ preserves squares. Furthermore, $\phi \in Aut(G)$ if and only if ϕ is color preserving; $\phi \in Iso(G)$ if and only if ϕ is color reversing. In any case, black vertices are mapped to black vertices.

We suppose that ϕ is the reflection in a spherical line l which intersects the square (vafb). If $\phi \in \mathrm{Iso}(G)$ then l must pass through a and b and must interchange v and f. In this case, the reflection in the equator is a duality isomorphism since it interchanges vertices blue and red. Each automorphism can be obtained as a composition of reflections in four lines through the poles. The reflections through these lines generates the group [4] and each one of them works as an automorphism, so we can write $\mathrm{Aut}(G) = [4]$. The group $\mathrm{Dual}(G)$ is [2,4] and it can be obtained by adding the reflection through the equator. In this way, $\mathrm{Dual}(G)$ is generated by the reflections in three planes H_1, H_2 and H_3 . Planes H_1 and H_2 intersect with angle $\frac{\pi}{4}$ and we can assume they are vertical planes through the poles, while H_3 is the equatorial plane and it forms angles of $\frac{\pi}{2}$ with each H_1, H_2 . The fundamental region is the spherical triangle with angles $\frac{\pi}{2}, \frac{\pi}{2}, \frac{\pi}{4}$. The self-dual pairing for this graph is $[4] \triangleleft [2,4]$ and it is determined by this triangle with three isometries: two reflections in $\mathrm{Aut}(G)$ (black lines) and one in $\mathrm{Iso}(G)$ (double line).

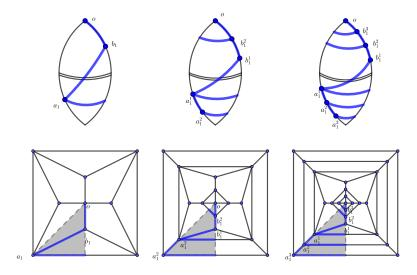


Figure 6: The doodle on a fundamental region R of \mathcal{O}_q^l and the resulting graphs for q=4.

The above construction can be extended for each even q and any l: For q=4 and l=1 we have the doodle of $G=\mathcal{O}_4^1$ (Figure 5). Then for l=2 and 3 we have the doodles and the graphs in Figure 6. Here the doodle is drawn on the region between two planes forming an angle $\frac{\pi}{q}$: the fundamental region of the group [q].

In Figure 7, we consider the embedding of both: the graph in blue and its dual graph in red. Here the reflection through the double line interchanges colors blue and red since it is a duality isomorphism of $[q] \triangleleft [2, q]$. If we let the group [q] act on the sphere, we will have a generalization of the q-multi hyperwheel. Figure 7 illustrates the case q = 4 and l = 3.

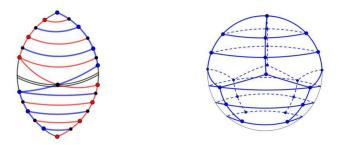


Figure 7: (Left) The doodle and fundamental region R of \mathcal{O}_4^3 (Right) Resulting graph embedded on \mathbb{S}^2 .

3.2 The q-multi wheel

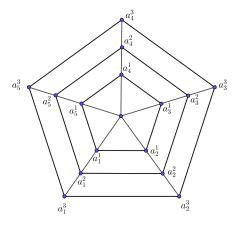


Figure 8: The 5-multi wheel with 3 levels.

Let q and l be natural numbers. The q-multi wheel with l levels is the graph \mathcal{P}_q^l consisting of the l cycles

$$(a_1^1, \dots, a_q^1), \dots, (a_1^l, \dots, a_q^l),$$

a central vertex $c=a_i^0$ called the cusp and edges $a_i^j a_i^{j+1}$. Figure 9 illustrates \mathcal{P}_5^3 .

We notice that \mathcal{P}_q^1 is actually the q-wheel (a graph consisting of a q-cycle with a center joined to each vertex of the cycle).

If $q = 2k + 1 \ge 3$ then \mathcal{P}_q^l is a strongly involutive self-dual polyhedron. Indeed, let us check this for \mathcal{P}_q^l where the strong involution α is given as follows:

$$\begin{array}{ll} \alpha(a_i^j) &= (a_{i+k}^{l-j} a_{i+k}^{l-j+1} a_{i-k}^{l-j} a_{i-k}^{l-j+1}), \text{ for each } i=1,\ldots,q \text{ and } j=1,\ldots,l-1, \\ \alpha(a_i^l) &= (a_{i+k}^1 a_{i-k}^1 c), \\ \alpha(c) &= (a_1^l \cdots a_q^l). \end{array}$$

We may now construct the 3-multi wheel $G = \mathcal{P}_3^1$ by means of the action of its antipodal pairing. Figure 5 gives the fundamental region R and its doodle. This doodle can be naturally extended to generate a family of self-dual polyhedra whose pairing is $[q] \triangleleft [2, q]$.

Let us consider an isometric embedding of the graph $G = \mathcal{P}_3$ given in Figure 9.

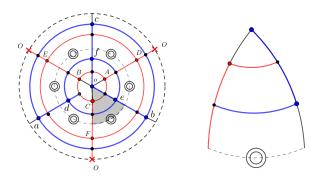


Figure 9: (Left) A fundamental region of [3] \triangleleft [2⁺, 6]. (Right) The doodle of \mathcal{P}_3^1 .

In this embedding, the vertices a, b and c are in a circle while d, e and f are in another circle. These circles are concentric to the center o, which we can assume to be the south pole. The red vertices correspond to the dual graph and they are also in concentric circles, in this case D, E and F are connected with the central vertex O located in the north pole (dotted external line in the figure).

We can observe that the reflection on the equator does not work as duality but the rotation by π around the circle in double lines in the shaded region is a duality isomorphism. This rotation is color reversing: e goes to F, the red point C goes to b and the central vertex o goes to O. If we call this rotation ρ , then the group $\operatorname{Dual}(\mathcal{P}_3^1)$ is generated by γ_1, γ_2, ρ and in Coxeter notation it corresponds to $[2^+, 6]$. The duality pairing is $[3] \triangleleft [2^+, 6]$.

The above construction can be extended for each odd q and any l. We can start by restricting the graph P_5^1 , which is the 5-wheel, to a fundamental region and then we can add more levels in order to obtain a simple, planar and 3-connected graph. See Figure 10.

In Figure 11 we have a fundamental region R for the group [q]. It is between two vertical planes forming an angle of $\frac{\pi}{q}$. The circle in the center of the region denotes a rotation by π .

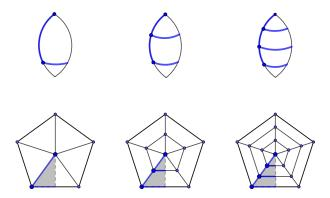


Figure 10: The doodle on a fundamental region R of \mathcal{P}_q^l and the resulting graphs for q=5.



Figure 11: (Left) The doodle in a fundamental region R of \mathcal{P}_5^3 . (Right) Resulting graph embedded on \mathbb{S}^2 .

This rotation sends the blue lines in the doodle to the red lines in the doodle and viceversa since it is a duality isomorphism in the pairing $[q] \triangleleft [2^+, 2q]$. If we let [q] act on \mathbb{S}^2 we may obtain \mathcal{P}_q^l .

4 Concluding remarks

In [2, Theorem 6], the authors showed that if G is a strongly involutive polyhedron then there always exists an edge $e \in E(G)$ such that $G' = G/\{e\} \setminus \{\tau(e)\}$ is also an strongly involutive polyhedron where τ is the strong involution and $G \setminus \{f\}$ (resp. $G/\{f\}$) denotes the deletion (resp. contraction) of an edge f in G. It can be checked that the inverse of the delete-contraction operation corresponds to the diagonalization faces of the graph and its dual simultaneously. The latter can be settled as an add-expansion operation from G' to obtain G.

The above implies that all strongly involutive polyhedra can be reduced to a wheel (with an odd number of vertices in the main cycle) by a finite sequence of *delete-contraction* operations (applied simultaneously each time), see [2, Corollary 7]. We end with the following

Question 1. Let G be a strongly involutive polyhedron and let G' be the strongly involutive polyhedron obtained from G by applying a delete-contraction operation. Can the antipodal pairing of G be determined from the antipodal pairing of G'? What about the corresponding orbifolds and doodles?

Acknowledgement The second author was supported by PAPIIt-UNAM under project IN112614. The fourth author was partially supported by APP INSMI-CNRS.

References

- [1] K. Bezdek, Z. Lángi, M. Naszódi, P. Papez, Ball-polyhedra, *Disc. & Comp. Geom.* 38 (2007), 201–230.
- [2] J. Bracho, L. Montejano, E. Pauli, J. L. Ramírez Alfonsín, Strongly involutive self-dual polyhedra, *Ars Math. Contemp.* **20** (2021), 143–149.
- [3] H. S. M. COXETER, W. O. J. MOSER, Generators and Relations for Discrete Groups, Ergebnisse der Mathematik und ihrer Grenzgebiete, Bd. 13, Springer Verlag (1972).
- [4] P. Erdös, On sets of distances of n points, Amer. Math. Monthly 53 (1946), 248–250.
- [5] B. GRÜNBAUM, G. C. SHEPARD, Is selfduality involutory?, Amer. Math. Monthly 95 (1985), 729–733.
- [6] B. GRÜNBAUM, A proof of Vázsonyi's conjecture, Bull. Res. Council Israel, Sect. A 6 (1956), 77–78.
- [7] Y. S. Kupitz, H. Martini, M. A. Perles, Ball polytopes and the Vázsonyi problem, *Acta Math. Hungarica* **126** (2010), 99–163.
- [8] G. LÓPEZ-CAMPOS, D. OLIVEROS, J. L. RAMÍREZ ALFONSÍN, Borsuk and Vázsonyi problems through Reuleaux polyhedra, arXiv:2308.03889.
- [9] L. Lovàsz, Self-dual polytopes and the chromatic number of distance graphs on the sphere, *Acta Sci. Math.* **45** (1983), 317–323.
- [10] H. MARTINI, L. MONTEJANO, D. OLIVEROS, *Bodies of constant width*, Birkhäuser (2019).
- [11] L. Montejano, E. Pauli, M. Raggi, E. Roldán-Pensado, The graphs behind Reuleaux polyhedra, *Disc. & Comp. Geom.* **64 (3)** (2020), 1013–1022.
- [12] L. Montejano, J. L. Ramírez Alfonsín, I. Rasskin, Self-dual maps I: antipodality, SIAM Disc. Math. 36 (3) (2022), 1551–1566.

- [13] L. Montejano, J. L. Ramírez Alfonsín, I. Rasskin, Self-dual maps II: links and symmetry, SIAM Disc. Math. 37 (1) (2023), 191–220.
- [14] L. Montejano, J. L. Ramírez Alfonsín, I. Rasskin, Self-dual maps III: projective links, J. Knot Th. and its Ramifications 32 (10) (2023), 2350066.
- [15] B. Servatius, H. Servatius, The 24 symmetry pairings of self-dual maps on the sphere, *Disc. Math.* **140** (1995), 167–183.
- [16] K. J. SWANEPOEL, A new proof of Vázsonyi's conjecture, J. Comb. Th. Ser. A 115 (2008), 888–892.

Received: 18.01.2024 Revised: 17.02.2024 Accepted: 05.03.2024

- (1) Instituto de Matemáticas, UNAM, Ciudad Universitaria, CP. 04510, México E-mail: jbracho@im.unam.mx
- (2) Instituto de Matemáticas, UNAM, Campus Juriquilla, Querétaro, CP. 07360, México E-mail: luis@im.unam.mx
- (3) Centro de Ciencias Matemáticas, UNAM, Campus Morelia, Morelia, CP. 07360, México E-mail: eric@im.unam.mx
 - (4) IMAG, Univ. Montpellier, CNRS, Montpellier, France E-mail: jorge.ramirez-alfonsin@umontpellier.fr